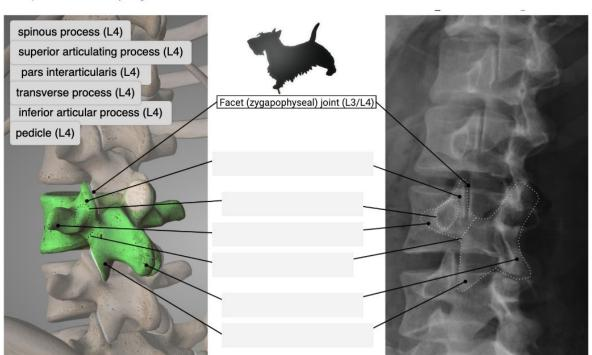


## Introduction

- Reported underpreparedness of undergraduate medical students to assess imaging and MSK pathology<sup>1</sup>
- Disconnect between proficiency in cadaver anatomy and radiologic anatomy
- Module-based learning supported by literature<sup>2</sup>

Connecting 3D anatomy to radiographic



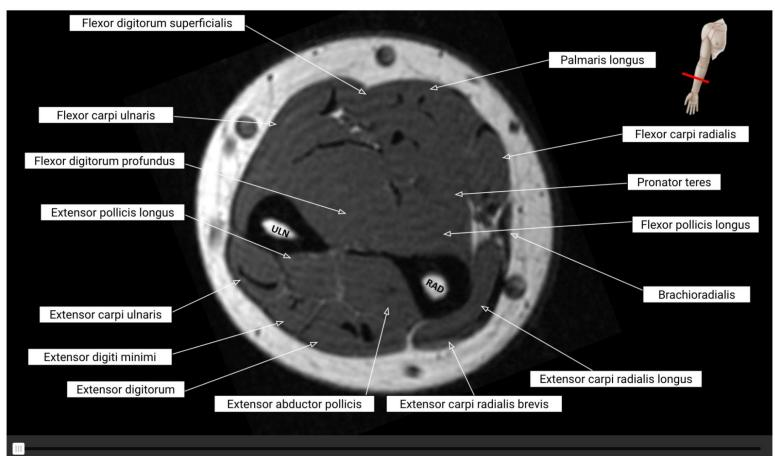
imaging

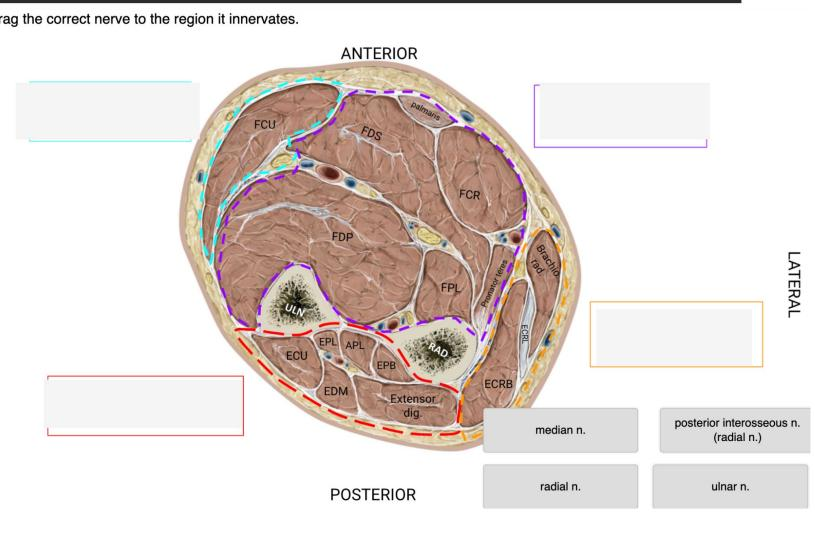
## **Approach/Process**

**Evaluation Plan Study recruitment**: voluntary participation from students enrolled in M2 M Evaluation: particpiation and usage on modules compared with student per course assessments

### Translating cross sectional anatomy knowledge

Use the slider to see the cross sectional anatomy at the mid forearm





## **Aims and Objectives**

Research Question: Can radiology in a module format be used to better teach medical students MSK anatomy and related orthopedic pathology? Goals:

1. Design modules that incorporate radiological images with gross anatomy and anatomical illustrations to teach anatomical relationships & high yield concepts.

2. Collect and analyze data from student usage and assessment performance to determine how the resource improves students' proficiency in written & practical anatomical examinations.



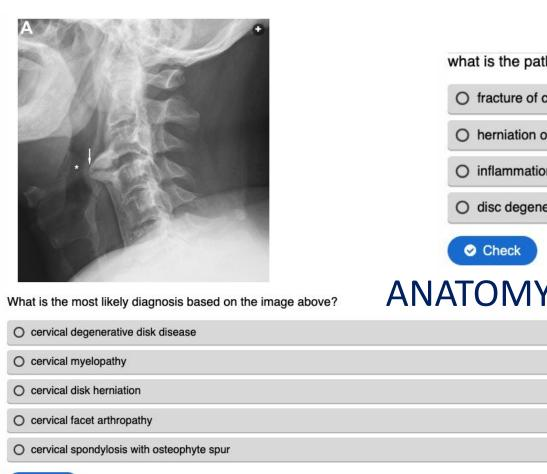
# Imaging-Based Modules for Musculoskeletal Anatomy & Pathology in Preclinical Medical Education

Ameen Suhrawardy, BS | Tarek Almsaddi, BS | Sarah Fried, BS | Sayf Al-katib, MD | Drew Moore, MD | Malli Barremkala, MBBS

Module creation: 2 modules (upper limb and back/spine) created connecting anatomy to radiographic anatomy and cross-sectional imaging through inter interfaces, practice questions, and recall exercises.

**Imaging used**: Cross-sectional imaging (MRI/CT), XR, 3D CT Recon.

**Other images used**: Cross-sectional cadaver images, anatomy illustrations. IRB approval: IRB-FY2022-153



### Discussion

- Integrating MSK concepts with imaging in module format can help students to learn MSK anatomy and orthopaedic concepts at own pace
- Increasing exposure to cross-sectional imaging alongside traditional anatomy instruction can help with transition into clinical clerkships
- More data to be collected
- Limitations: Completion of only one of two modules shown statistical improvement.

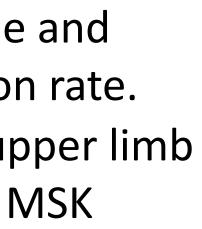
## References

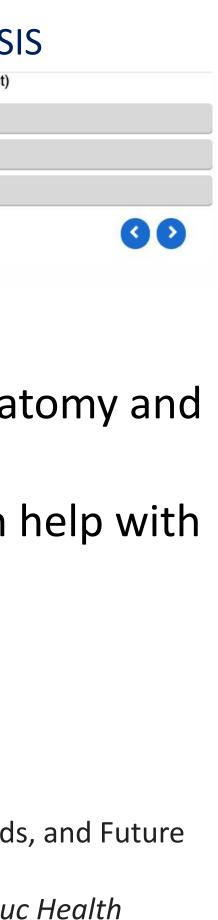
1. Heptonstall NB, Ali T, Mankad K. Integrating Radiology and Anatomy Teaching in Medical Education in the UK--The Evidence, Current Trends, and Future Scope. Acad Radiol. 2016;23(4):521-526. doi:10.1016/j.acra.2015.12.010 2. Kumar PA, Jothi R, Mathivanan D. Self-directed learning modules of CT scan images to improve students' perception of gross anatomy. Educ Health (*Abingdon*). 2016;29(2):152-155. doi:10.4103/1357-6283.188778

# William Davidson Medical Education Week

	Results
ng 3D	Module usage: 72 (62%) and
ractive	55 (45%) of 122 students used upper limb module
	back/spine module respectively. High participatio
	Assessment performance: Students who used up
	module scored 2.9 pts higher ( <i>p=0.046</i> ) on final I
	course exam.
	Pending data collection:
ISK course rformance	. One more year of MSK course data
	Subjective feedback on perceived efficacy
	e on Performance on assessment items relating to
	specifically upper limb and back/spine
hophysiology of the patholo	gy shown in the previous question? PATHOPHYSIOLOGY
ervical vertebrae	
f disk into spinal canal	
n of facet joint of vertebrae	

		CLINICAL DIAGNOS
,	 what symptoms could the patient with cervical	spondylosis present? (multiple options could be correct
	cervical myelopathy	
	cervical radiculopathy	
	axial neck pain	
	⊘ Check	
0		







### Introduction

Rapid expansion of medical knowledge increases the need for physicians to translate research into clinical practice. Physicians must be able to use the best clinical evidence from resources and develop information skills. ACGME<sup>1</sup> upholds core competencies that medical students must achieve throughout their medical education to be best prepared for residency. It is important to provide medical students opportunities to learn about resources and develop information skills to meet these core competencies.



Figure 1: ACGME Core Competencies<sup>1</sup>

### **Aims and Objectives**

- To create a self-directed (figure 2) Information Mastery eCourse geared toward millennial & Gen Z students.
- To help students acquire and practice important information searching skills and self-assess their progress.



Figure 2: Self-Directed Learning Criteria

OU WB School of MEDICINE

OAKLAND UNIVERSITY WILLIAM BEAUMONT

\*Note: Rajavi Patel (rajavipatel@oakland.edu) and Charlotte O'Sullivan (cosullivan@Oakland.edu) contributed equally to this project.



Charlotte O'Sullivan MS-3<sup>1</sup>, Rajavi Patel MS-3<sup>1</sup>. Misa Mi, PhD<sup>2</sup> <sup>1</sup>Class of 2024, Oakland University William Beaumont School of Medicine <sup>2</sup>Department of Foundational Medical Studies, Oakland University William Beaumont School of Medicine

### **Approach/Process**

Module Name
Module 1: Fundamentals
Module 2: Intro to EBM
Module 3: Background Information
Module 4: Clinical Resource
Module 5: Lit. Search I (Biomedical Lit)
Module 6: Lit. Search II
Module 7: Measurements
Module 8: Patient Ed. Resources
Module 9: Copyright Basis
Module 10: Reference Management
Figure 5: eCo



# Information Mastery eCourse for Millennial & Gen Z

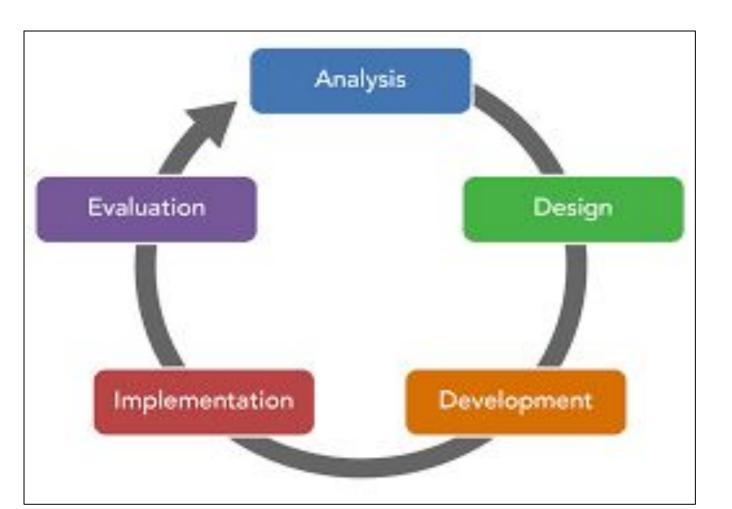
## Life-Long Learners

• ADDIE Model (figure 3) analysis of existing course: Lack of interactive self-assessments. Today's learners value using various modalities of learning that suit their individual needs.

- Multimedia Learning Design
- Theory: Engaging learners with multimedia design components (figure 4).

### Virtual Library Tour Tour of OUWB Medical Library Website How to Find Print Books Tutorial **Requesting Full-Text Articles Tutorial** Introduction to Evidence Based Medicine (EBM) Internet Resources vs. Library Resources AccessMedicine Tutorial **ClinicalKey Tutorial** DynaMed Tutorial Micromedex Tutorial **UpToDate Tutorial Resources for Team-Based Learning** Introduction to EBM Resources Tutorial ACCESSSS Federated Search Tutorial Cochrane Library Tutorial Fundamentals of Successful Literature Search Tutorial Searching PubMed (Basic) Tutorial Advanced Search with PubMed Tutorial Embase Tutorial **Cochrane Central Register of Controlled Trials Tutorial CINAHL** Tutorial **ERIC Tutorial** PsycINFO Tutorial Health and Psychosocial Instruments Tutorial **PsycTests Tutorial** CareNotes via Micromedex Tutorial MedlinePlus Tutorial Finding Patient Education Resources Tutorial Copyright and Plagiarism Video Multimedia Resources Introduction to RefWorks Tutorial How to Use Mendeley Tutorial

ourse modules



### Figure 3: ADDIE Model of Instructional Design<sup>2</sup>

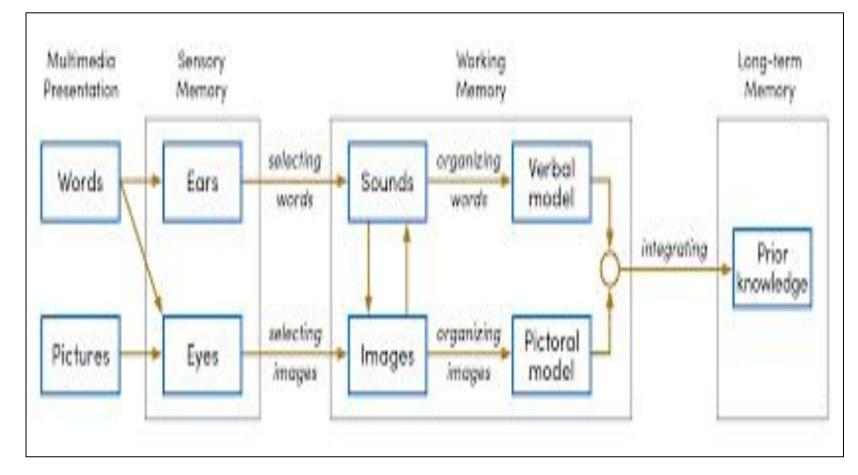


Figure 4: Cognitive Theory of Multimedia Learning<sup>3</sup>

Information Mastery eCourse Content: • 10 modules (figure 5)

- Pre-test & Post-test
- Scavenger Hunt Game
- Application Questions in each module
- 2 database games

The revamped eCourse was piloted by 2<sup>nd</sup> year medical students who provided feedback on each of the 10 modules.

The eCourse is available to medical students via:

- e-Space
- OUWB Medical Library website
- YouTube

# William Davidson Medical Education Week

### **Evaluation**

The eCourse has over 200 learners enrolled and is integrated into the medical curriculum:

- modules linked and referenced in specific courses (i.e. Art & Practice of Medicine)
- Used as resources during team based learning (TBLs) assessments

Future plans to assess efficacy of the eCourse will consist of qualitative survey and feedback from users.

### **Expected Results**

We expect students to gain competency and confidence in their information search skills. Survey feedbacks will guide our quality improvement of the eCourse. We will continue to revise modules as new resources become available and student needs change. Future follow-up research is warranted to assess the long term impact of the eCourse.

### Discussion

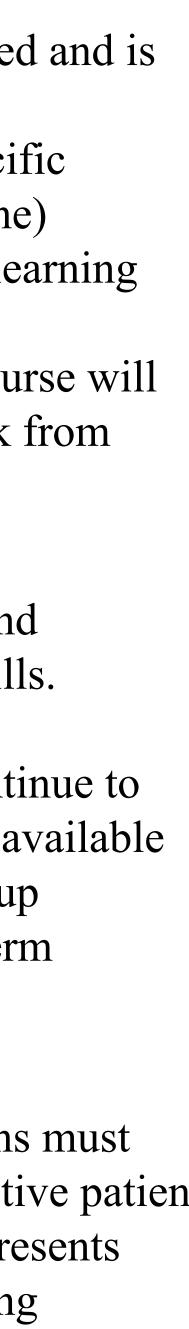
Medicine is a dynamic field and physicians must embody lifelong learning to provide effective patient care. The Information Mastery eCourse presents medical students with self-directed learning opportunities to practice information search skills. These skills are crucial for physicians to possess in order to address patient concerns/problems and keep abreast of what is new in their field.

### References

LCME virtual visit: Competencies help Medical School evaluate the 'whole' student. Michigan Medicine Headlines https://mmheadlines.org/2020/05/lcme-virtual-visit-competencies-help-medical-school-evalu ate-the-whole-student/. Published May 28, 2020. Accessed June 24, 2021.

ADDIE Model. InstructionalDesign.org. https://www.instructionaldesign.org/models/addie/. Published November 30, 2018. Accessed June 24, 2021

3. Richard Mayer's Cognitive Theory of Multimedia Learning. McGraw Hill Canada https://www.mheducation.ca/blog/richard-mayers-cognitive-theory-of-multimedia-learning. Published May 13, 2021. Accessed June 24, 2021.





### Introduction

1. Understand the issues that have arisen due to the change in Step 1 Historically, the USMLE STEP 1 has been used to gauge the competitiveness of an reporting from a three-digit score to pass/fail. applicant. However, on February 12, 2020, the National Board of Medical Examiners 2. Learn about consensus opinions for these issues developed by the (NBME) and Federation of State Medical Boards (FSMB) announced that STEP 1 will working group within the American Association of Medical Colleges ( transition from a three-digit score to P/F starting January 2022. Their goal was to lower comprised of medical educators and learners across the continuum. student anxiety and discourage the use of STEP 1 as a residency selection criteria.

With this change, there has been increased reliance on Step 2, clinical grades, and other metrics (research etc.). Furthermore, since STEP 1 has become P/F there has also been a higher failure rate (4% to 7% in 2022).

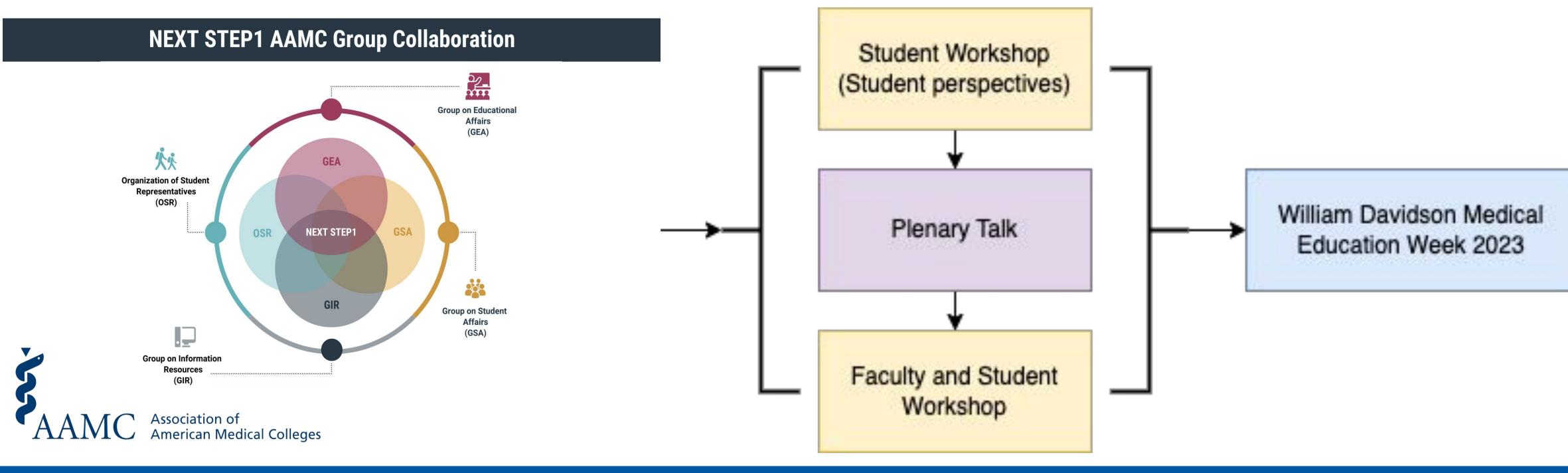
This poster will provide historical context of the USMLE Step 1 chang The NEXT Step 1 group is studying the subsequent issues that have arisen, especially in pass/fail grading followed by the findings from a series of webinars a regards to application fever and increasing inequities for students from lesser-known at national conferences hosted by the NEXT Step 1 working group at programs in comparison to historically prestigious programs. of American Medical Colleges (AAMC).

The group is presenting at conferences around the country to seek feedback and shareholder perspectives. They hope to learn of and suggest new innovations in this post-P/F world, and present them as future scholarly work and in meetings with the NRMP, AAMC, and other national organizations in medical education.

Examinees from US/Canadian Schools	2021 Number Tested	2021 Percent Passing	2022 Number Tested	2022 Percent Passing
MD Degree	23,078	95%	24,251	91%
1st Takers	22,280	96%	22,762	93%
Repeaters*	798	66%	1,489	71%
All Examinees	2021 Number Tested	2021 Percent Passing	2022 Number Tested	2022 Percent Passing
All Takers	47,653	88%	53,881	82%

### National Decrease in Step 1 Pass Rate

- Potential explanations:
- Change to Pass/Fail
- Increased passing standard from 194 to 196 at same time
- COVID-19
- Shift in examinee scheduling patterns





## Navigating Expectations following the Transition of USMLE Step 1 to Pass/Fail Scoring - A Summary and Ongoing Recommendations from the NEXT Step 1 working group at the American Association of Medical Colleges (AAMC)

Riya Chhabra BS, Ryan Ko BS, Berkley Browne Ph.D.

### **Aims and Objectives**

3. Identify urgent priorities established by the working group and effo institution can take in the short-term.

## **Approach/Process**

During these webinars and workshops, the working group brought to learners, student affairs staff, and faculty from around the country to contribute to ongoing, dynamic discussions on issues in three domai curriculum, student advising, and the residency application process.

We will discuss highlights and recommendations in each of these do by suggestions of how future policies at OUWB may align with the recommendations.

### **Evaluation Plan**

Participants will have full autonomy of how they should incorporate recommendations into their line of work. This session serves as an e opportunity for proactive innovation in curriculum, advising, and res applications.

William Davidson Medical Education Week

	<b>Results and Discussion</b>
1 grade	Has your school made changes to
NEXT Step 1 (AAMC) which is	curriculum since P/F Step 1?
orts our	Yes
	No
	Unsure 17%
ge to and workshops the Association	Has your school made changes to student advising since P/F Step 1?
. The Association	Yes
ogether	No 16%
o ins:	Unsure 24%
omains, followed	Has your institution made changes to <b>resident selection</b> since P/F Step 1?
	Yes
	No 15%
these	Unsure 25%
educational sidency	N=100 students
Earlier expos	nendations from the Conference: Sure to specialties. More schools moving towards cal curriculum

- Earlier exposure to research opportunities. Some schools expanding advertisement of summer internships at neighboring institutions and academic centers
- Resource database about school policies (remediation) and ongoing **STEP 1 and ERAS changes.**
- Formal residency interview preparation. Ex. TCU school of medicine started "Elevator Pitch/Media training"

### References

AAMC Central/Southern Regional Conference 2023





